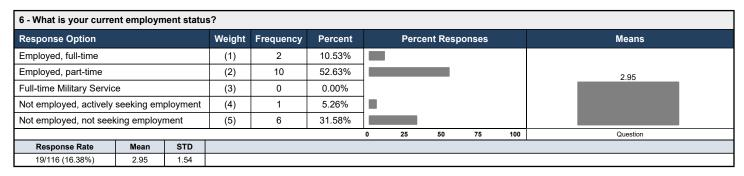
Response Option			Weight	Frequency	Percent		Perc	ent Res _l	oonses		Means
Transfer to another col	lege or unive	ersity	(1)	19	100.00%						
Obtain skills for entry to immediately after DAC		nt job	(2)	0	0.00%						
Improve skills for prese	nprove skills for present job		(3)	0	0.00%	1					
Explore courses to dec	ide on a car	eer	(4)	0	0.00%	1					4.00
Take courses for perso development	ake courses for personal interest or self-		(5)	0	0.00%						1.00
	•					0	25	50	75	100	Question
Response Rate	Mean	STD									
19/116 (16.38%)	1.00	0.00									

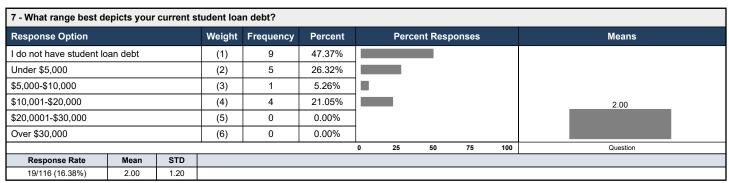
2 - Did you meet that	2 - Did you meet that objective?													
Response Option			Weight	Frequency	Percent		Perce	ent Resp	onses		Means			
Yes			(1)	19	100.00%									
No			(2)	0	0.00%]					1.00			
						0	25	50	75	100	Question			
Response Rate	Mean	STD												
19/116 (16.38%)	1.00	0.00												

3 - Did you participat	e in DACC o	lual credit	or dual e	nrollment cou	ırses while i	n high	school	?			
Response Option	Response Option		Weight	Frequency	Percent		Perc	ent Res	onses		Means
Yes			(1)	11	57.89%						1.42
No			(2)	8	42.11%						
						0	25	50	75	100	Question
Response Rate	Mean	STD						30	.,,	100	Question
19/116 (16.38%)	1.42	0.51									

4 - Have any of your	parents obta	ained a Ba	chelor's c	legree or high	ner?						
Response Option			Weight	Frequency	Percent		Perc	ent Res	ponses		Means
Yes			(1)	9	47.37%						1.53
No			(2)	10	52.63%						
Uncertain			(0)	0	0.00%	7					
			•			0	25	50	75	100	Question
Response Rate	Mean	STD									
19/116 (16.38%)	1.53	0.51									

5 - Are you a veteran	of the Unite	d States	Armed For	ces?							
Response Option	Response Option		Weight	Frequency	Percent		Perce	ent Resp	onses		Means
Yes			(1)	0	0.00%						2.00
No			(2)	19	100.00%						
						0	25	50	75	100	Question
Response Rate	Mean	STD								100	Quotion
19/116 (16.38%)	2.00	0.00									





8 - Is it your goal to b	8 - Is it your goal to be living in Vermilion County area ten years from now?													
Response Option			Weight	Frequency	Percent		Perce	ent Resp	onses		Means			
Yes			(1)	0	0.00%									
No			(2)	0	0.00%	7								
						0	25	50	75	100				
Response Rate	Mean	STD												
0/116 (0%)	0.00	0.00												

9 - What is your curre	nt educatio	nal status	?								
Response Option			Weight	Frequency	Percent		Perc	ent Resp	onses		Means
Currently enrolled at a university	4-year colle	ge or	(1)	16	84.21%					1	
Currently enrolled at a	different 2-y	ear college	(2)	1	5.26%						
Currently enrolled at D.		(3)	1	5.26%							
	ve not enrolled at a college or university be graduating from DACC				0.00%						1.37
Have been enrolled in since leaving, but not of	university	(5)	1	5.26%							
						0	25	50	75	100	Question
Response Rate	Mean	STD									
19/116 (16.38%)	1.37	1.01									

10 - What is your enrollment status?													
Response Option			Weight	Frequency	Percent		Perce	ent Resp	onses		Means		
Full-time			(1)	17	94.44%								
Part-time			(2)	1	5.56%						1.06		
						0	25	50	75	100	Question		
Response Rate	Mean	STD											
18/116 (15.52%)	1.06	0.24											

11 - Think back on yo	ur expectat	ions, plea	se describ	e the numbe	r of DACC c	ourses	that w	ere eligil	ole to be	transfe	rred to your current institution:
Response Option			Weight	Frequency	Percent		Perc	ent Res	ponses		Means
As expected			(1)	15	83.33%						4.47
Less than expected			(2)	3	16.67%						1.17
Not Applicable			(0)	0	0.00%						
						0	25	50	75	100	Question
Response Rate	Mean	STD									
18/116 (15.52%)	1.17	0.38									

12 - Overall how helpf current institution	ul was you	r educatio	n at DAC	C in providing	you with th	e knowl	edge a	nd skills	that you	ı need	to be successful in the coursework at your
Response Option			Weight	Frequency	Percent		Perce	ent Resp	onses		Means
Very Helpful			(1)	13	72.22%						
Somewhat Helpful			(2)	5	27.78%						
Not helpful			(3)	0	0.00%						1.28
Not at all helpful			(4)	0	0.00%						
			•			0	25	50	75	100	Question
Response Rate	Mean	STD									
18/116 (15.52%)	1.28	0.46									

13 - My studies at DA	3 - My studies at DACC helped me to improve my:												
Communication skills	(written, or	al, listeni	ng, visual)									
Response Option			Weight	Frequency	Percent	Per	cent Res	oonses		Means			
Very Satisfied			(1)	10	52.63%								
Somewhat Satisfied			(2)	9	47.37%								
Somewhat Dissatisfied			(3)	0	0.00%					1.47			
Very Dissatisfied			(4)	0	0.00%	1							
						0 25	50	75	100	Question			
Response Rate	Mean	STD			_		•	•					
19/116 (16.38%)	1.47	0.51											

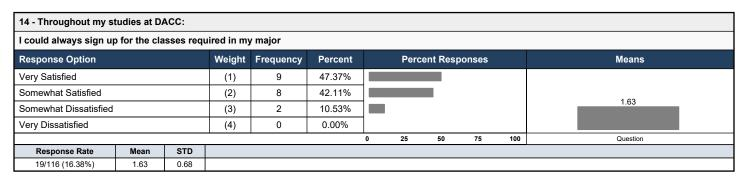
13 - My studies at DA	CC helped i	ne to imp	rove my:								
Critical inquiry and p	roblem solv	ing abiliti	es								
Response Option			Weight	Frequency	Percent		Perc	ent Res	ponses		Means
Very Satisfied			(1)	8	42.11%						
Somewhat Satisfied			(2)	11	57.89%						
Somewhat Dissatisfied			(3)	0	0.00%	1					1.58
Very Dissatisfied			(4)	0	0.00%	1					
			•			0	25	50	75	100	Question
Response Rate	Mean	STD									
19/116 (16.38%)	1.58	0.51									

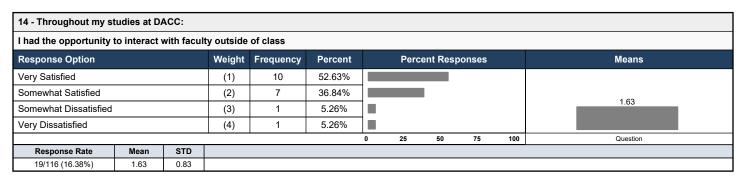
13 - My studies at DA	CC helped r	ne to imp	rove my:								
Technological compe	tence										
Response Option			Weight	Frequency	Percent		Perc	ent Res	ponses		Means
Very Satisfied			(1)	7	36.84%						
Somewhat Satisfied			(2)	9	47.37%						1.89
Somewhat Dissatisfied			(3)	1	5.26%						1.00
Very Dissatisfied			(4)	2	10.53%						
			•			0	25	50	75	100	Question
Response Rate	Mean	STD	<u> </u>	•			<u> </u>	<u> </u>			
19/116 (16.38%)	1.89	0.94									

13 - My studies at DA	CC helped i	ne to imp	rove my:								
Cultural awareness a	nd social sk	ills									
Response Option	<u> </u>				Percent		Perc	ent Res	ponses		Means
Very Satisfied			(1)	9	47.37%						
Somewhat Satisfied			(2)	10	52.63%						
Somewhat Dissatisfied			(3)	0	0.00%	7					1.53
Very Dissatisfied			(4)	0	0.00%	7					
						0	25	50	75	100	Question
Response Rate	Mean	STD									
19/116 (16.38%)	1.53	0.51									

14 - Throughout my s	tudies at D	ACC:									
I was generally satisf	ed with the	variety of	courses	offered							
Response Option			Weight	Frequency	Percent		Perc	ent Res	ponses		Means
Very Satisfied			(1)	7	36.84%						
Somewhat Satisfied			(2)	11	57.89%				I		1.68
Somewhat Dissatisfied			(3)	1	5.26%						1.68
Very Dissatisfied			(4)	0	0.00%	1					
						0	25	50	75	100	Question
Response Rate	Mean	STD									
19/116 (16.38%)	1.68	0.58									

14 - Throughout my s	tudies at D	ACC:									
In general, I found the	courses to	be intelle	ectually st	imulating							
Response Option			Weight	Frequency	Percent		Perc	ent Res	ponses		Means
Very Satisfied			(1)	6	31.58%						
Somewhat Satisfied			(2)	12	63.16%						1.74
Somewhat Dissatisfied			(3)	1	5.26%						1.74
Very Dissatisfied			(4)	0	0.00%	1					
						0	25	50	75	100	Question
Response Rate	Mean	STD					·	·		·	
19/116 (16.38%)	1.74	0.56									

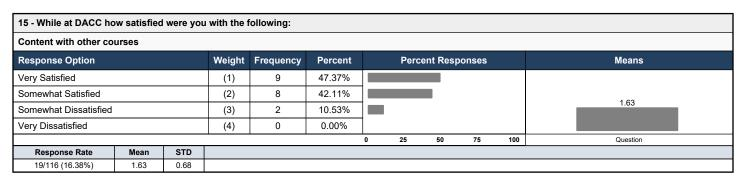


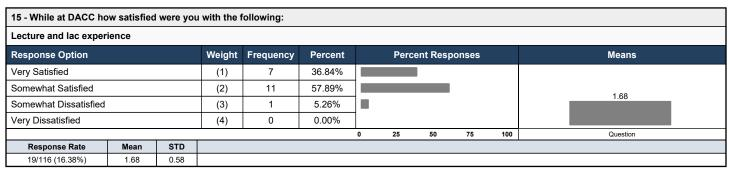


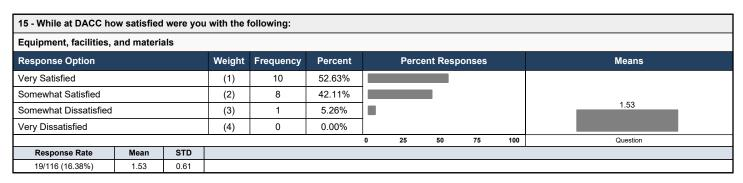
14 - Throughout my s	tudies at D	ACC:									
I was generally satisfi	ed with the	quality of	instruction	on in my class	ses						
Response Option			Weight	Frequency	Percent		Perc	ent Res	ponses		Means
Very Satisfied			(1)	7	36.84%						
Somewhat Satisfied			(2)	11	57.89%				l		4.00
Somewhat Dissatisfied			(3)	1	5.26%						1.68
Very Dissatisfied			(4)	0	0.00%	7					
						0	25	50	75	100	Question
Response Rate	Mean	STD									
19/116 (16.38%)	1.68	0.58									

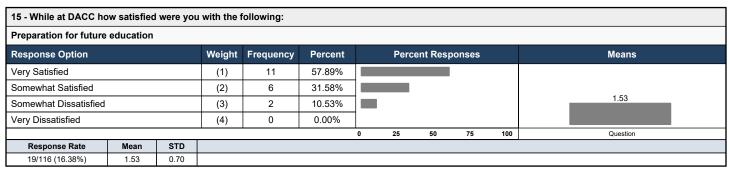
14 - Throughout my s	tudies at D	ACC:									
Utilizing technology v	vas essenti	al to succ	ess in my	coursework							
Response Option			Weight	Frequency	Percent		Perc	ent Res	ponses		Means
Very Satisfied			(1)	12	63.16%						
Somewhat Satisfied			(2)	7	36.84%			l			
Somewhat Dissatisfied			(3)	0	0.00%						1.37
Very Dissatisfied			(4)	0	0.00%						
			•			0	25	50	75	100	Question
Response Rate	Mean	STD									
19/116 (16.38%)	1.37	0.50									

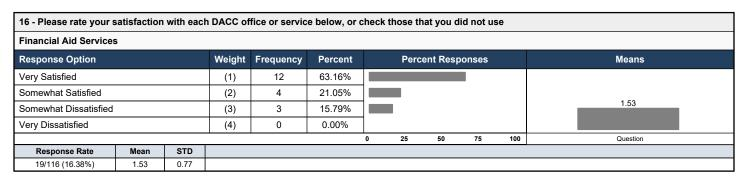
15 - While at DACC ho	w satisfied	were you	with the 1	ollowing:							
Content with field of s	tudy cours	es									
Response Option			Weight	Frequency	Percent		Perc	ent Res	ponses		Means
Very Satisfied			(1)	10	52.63%						
Somewhat Satisfied			(2)	9	47.37%						
Somewhat Dissatisfied			(3)	0	0.00%	1					1.47
Very Dissatisfied			(4)	0	0.00%	1					
						0	25	50	75	100	Question
Response Rate	Mean	STD									
19/116 (16.38%)	1.47	0.51									

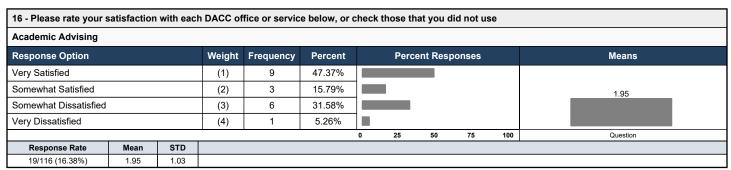


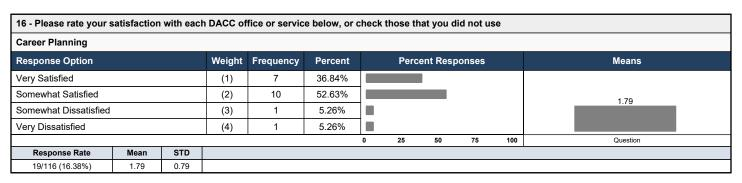


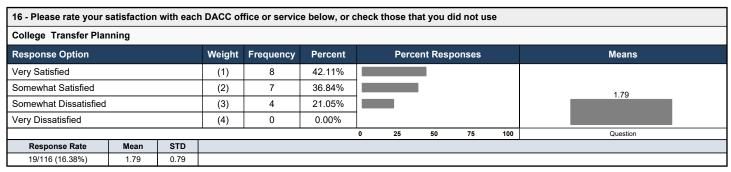


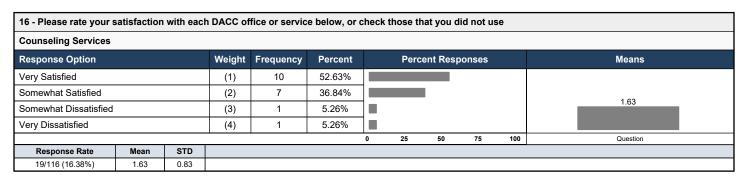








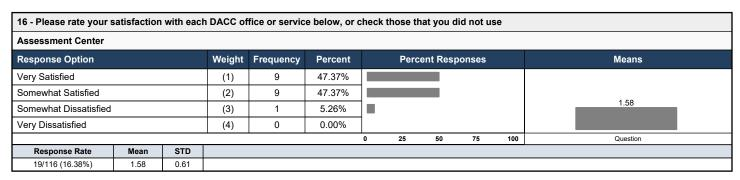




Tutoring Services												
Response Option			Weight	Frequency	Percent		Perc	ent Res	ponses		Means	
Very Satisfied			(1)	9	47.37%							
Somewhat Satisfied			(2)	8	42.11%							
Somewhat Dissatisfied			(3)	2	10.53%						1.63	
Very Dissatisfied			(4)	0	0.00%							
						0	25	50	75	100	Question	
Response Rate	Mean	STD				U	25	50	/5	100	Question	
19/116 (16.38%)	1.63	0.68										

16 - Please rate your	satisfaction	with each	DACC of	fice or servic	e below, or	check	those th	nat you o	did not us	se	
Library/Audio Visual											
Response Option			Weight	Frequency	Percent		Perc	ent Res	ponses		Means
Very Satisfied			(1)	10	52.63%						
Somewhat Satisfied			(2)	8	42.11%						
Somewhat Dissatisfied			(3)	0	0.00%						1.58
Very Dissatisfied			(4)	1	5.26%						
						0	25	50	75	100	Question
Response Rate	Mean	STD									
19/116 (16.38%)	1.58	0.77									

16 - Please rate your	satisfaction	with each	DACC of	fice or servic	e below, or	check	those t	hat you	did not u	ise	
Student Activities											
Response Option			Weight	Frequency	Percent		Perc	ent Re	sponses		Means
Very Satisfied			(1)	6	31.58%						
Somewhat Satisfied			(2)	9	47.37%						1.95
Somewhat Dissatisfied			(3)	3	15.79%						
Very Dissatisfied			(4)	1	5.26%						
						0	25	50	75	100	Question
Response Rate	Mean	STD									
19/116 (16.38%)	1.95	0.85									



Disability Services													
Response Option			Weight	Frequency	Percent		Perc	ent Res	onses		Means		
Very Satisfied			(1)	8	42.11%								
Somewhat Satisfied			(2)	8	42.11%						1.84		
Somewhat Dissatisfied			(3)	1	5.26%						1.64		
Very Dissatisfied			(4)	2	10.53%								
			•			0	25	50	75	100	Question		
Response Rate	Mean	STD				0	25	50	75	100	Question		
19/116 (16.38%)	1.84	0.96											

17 - Please rate your	- Please rate your satisfaction with each DACC office or service below, or check those that you did not use.													
Financial Aid Service	s													
Response Option			Weight	Frequency	Percent		Perc	ent Res	onses		Means			
Very Satisfied			(1)	0	0.00%									
Somewhat Satisfied			(2)	0	0.00%									
Somewhat Dissatisfied			(3)	0	0.00%									
Very Dissatisfied			(4)	0	0.00%									
Did not use			(0)	0	0.00%									
			•			0	25	50	75	100				
Response Rate	Mean	STD												
0/116 (0%)	0.00	0.00												

17 - Please rate your	satisfaction	with each	DACC of	fice or servic	e below, or	check th	nose tl	nat you	did not u	ise.	
Academic Advising											
Response Option			Weight	Frequency	Percent		Percent Responses				Means
Very Satisfied			(1)	0	0.00%						
Somewhat Satisfied			(2)	0	0.00%	1					
Somewhat Dissatisfied			(3)	0	0.00%	1					
Very Dissatisfied			(4)	0	0.00%	1					
Did not use			(0)	0	0.00%	1					
						0	25	50	75	100	
Response Rate	Mean	STD				·		·	·		
0/116 (0%)	0.00	0.00			•	•		•	•		

17 - Please rate your s	atisfaction	with eacl	DACC of	fice or servic	e below, or o	check t	hose tl	nat you	did no	t use.		
Career Planning												
Response Option			Weight	Frequency	Percent		Perc	ent Re	sponse	es		Means
Very Satisfied			(1)	0	0.00%							
Somewhat Satisfied			(2)	0	0.00%							
Somewhat Dissatisfied			(3)	0	0.00%							
Very Dissatisfied			(4)	0	0.00%							
Did not use			(0)	0	0.00%							
			•			0	25	50	75	5	100	
Response Rate	Mean	STD										
0/116 (0%)	0.00	0.00		·		, and the second			, and the second	, and the second	Ť	

17 - Please rate your	atisfaction	with each	DACC of	fice or servic	e below, or o	check t	hose	that you	did not	use.	
College Transfer Plan	ning										
Response Option		Weight	Frequency	Percent		Per	cent Re	sponses	;	Means	
Very Satisfied			(1)	0	0.00%						
Somewhat Satisfied			(2)	0	0.00%]					
Somewhat Dissatisfied			(3)	0	0.00%	1					
Very Dissatisfied			(4)	0	0.00%						
Did not use			(0)	0	0.00%						
						0	25	50	75	10	00
Response Rate	Mean	STD									
0/116 (0%)	0.00	0.00				, and the second	Ţ				

17 - Please rate your	satisfaction	with eacl	h DACC of	ffice or servic	e below, or	check	those t	hat you d	lid not us	se.	
Counseling Services											
Response Option			Weight	Frequency	Percent		Perc	ent Res	oonses		Means
Very Satisfied			(1)	0	0.00%						
Somewhat Satisfied			(2)	0	0.00%						
Somewhat Dissatisfied	I		(3)	0	0.00%						
Very Dissatisfied			(4)	0	0.00%						
Did not use			(0)	0	0.00%						
			•			0	25	50	75	100	
Response Rate	Mean	STD									
0/116 (0%)	0.00	0.00									

17 - Please rate your	satisfaction	with eacl	h DACC of	ffice or servic	e below, or	check	those tl	nat you	did not u	se.	
Tutoring Services											
Response Option			Weight	Frequency	Percent		Perc	ent Res	ponses		Means
Very Satisfied			(1)	0	0.00%						
Somewhat Satisfied			(2)	0	0.00%						
Somewhat Dissatisfied			(3)	0	0.00%						
Very Dissatisfied			(4)	0	0.00%						
Did not use			(0)	0	0.00%						
			•			0	25	50	75	100	
Response Rate	Mean	STD									
0/116 (0%)	0.00	0.00	·							·	

17 - Please rate your	satistaction	with each	1 DACC OF	TICE OF SERVIC	e below, or o	cneck th	ose tn	at you c	iia not u	ise.	
Library/Audio Visual											
Response Option			Weight	Frequency	Percent		Perce	ent Res	oonses		Means
Very Satisfied			(1)	0	0.00%						
Somewhat Satisfied			(2)	0	0.00%						
Somewhat Dissatisfied			(3)	0	0.00%						
Very Dissatisfied			(4)	0	0.00%						
Did not use			(0)	0	0.00%						
						0	25	50	75	100	
Response Rate	Mean	STD									
0/116 (0%)	0.00	0.00									

Student Activities											
Response Option	Weight	Frequency	Percent		Perc	ent Resp	onses		Means		
Very Satisfied		(1)	0	0.00%							
Somewhat Satisfied		(2)	0	0.00%							
Somewhat Dissatisfied		(3)	0	0.00%	1						
Very Dissatisfied		(4)	0	0.00%	1						
Did not use		(0)	0	0.00%	1						
		•			0	25	50	75	100		

Assessment Center										
Response Option		Weight	Frequency	Percent		Perce	nt Resp	onses		Means
/ery Satisfied		(1)	0	0.00%						
Somewhat Satisfied		(2)	0	0.00%	1					
Somewhat Dissatisfied		(3)	0	0.00%]					
/ery Dissatisfied		(4)	0	0.00%]					
Did not use		(0)	0	0.00%	1					
					0	25	50	75	100	

17 - Please rate your	Sausiaction	with each	II DACC 0	ince or servic	e below, or	CHECK	tiiose ti	iat you t	iiu iiot u	5t.			
Disability Services													
Response Option			Weight	Frequency	Percent		Perc	ent Res	oonses		Means		
Very Satisfied			(1)	0	0.00%								
Somewhat Satisfied			(2)	0	0.00%								
Somewhat Dissatisfied	I		(3)	0	0.00%								
Very Dissatisfied			(4)	0	0.00%								
Did not use			(0)	0	0.00%								
						0	25	50	75	100			
Response Rate	Mean	STD											
0/116 (0%)	0.00	0.00											